









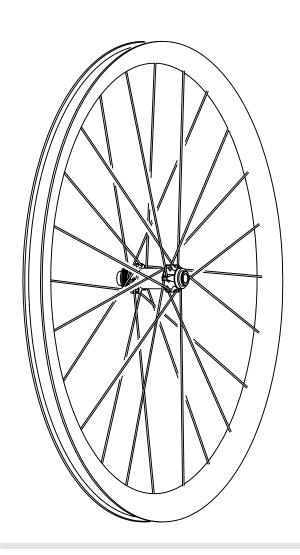


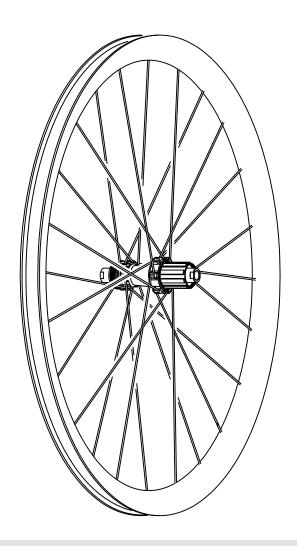




RESOLUTE Carbon Clincher

DISC BRAKE ROAD RACING WHEELSET





SPECIFICATION

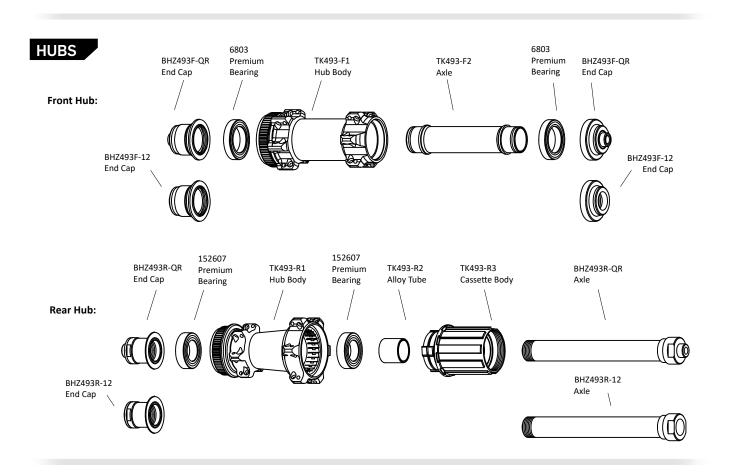
RIM			HUB	SPOKE / NIPPLE	CASSETTE BODY	WHEEL MAXIMUM	
Profile Depth	Internal Width	External Max Width	Recom'ed Tyre Size	D1 Hubset F-24H R-24H PREMIUM Bearing	Pillar PSR1423 - or - WING21 Black Spoke Alloy External	Shi 10-12S / SRAM or Campy 10-11S / SRAM XDR	Inflation Pressure 120psi (700x23c) Rider Weight 100kg
44mm	19.2mm	26mm	700x23c to 700x28c				

WHEEL BUILDING



WARNING

- 1. Use only TOKEN brand carbon-rim specified brake pads on rims with carbon fiber brake track. Use other brake pads could degrade braking performance and may lead to unwanted character such as noise and heat accumulation, as well as serious injury of rider.
- 2. Over tensioning spokes and exceeding maximum inflation pressure could cause unseen damage. Note that overly inflated tyres don't necessarily have lower rolling resistance, and may have inferior traction!
- 3. Discontinue use of rim immediately if the brake track is worn, deformed (carbon) or the wear indication dots disappear (alloy).
- 4. Mounting clincher tyres on tubeless-ready rims could take more effort than on regular rims. Take great care not to damage any part of the rim with tyre lever! Applying mild soap water or tyre sealant on rim and tyre bead could make tyre installation easier.
- 5. Make sure your tyre-and-wheel combination meets ISO 4210-6 Safety Requirement regulation there should always be a clearance no less than 4mm between the tyre and the frame, as well as other components such as brake caliper.
- 6. Failure to follow the conditions listed above may result in 2-year warranty being voided. Contact your local dealer or see the TOKEN website for details. –www.tokenproducts.com-



	BOILDING	BEARING					
Sp	oke Information	Tension (kgf)	Size	Length (mm)	ERD (mm)	Front	Rear
Front	Drive Side (RH)	70~90	14G	276		6803 * 2	152607 *4
	Non-Drive Side (LH)	100~120	14G	274	544.4		
Rear	Drive Side (RH)	110~130	14G	274			
	Non-Drive Side (LH)	70~90	14G	276			

RIM

BEARING