













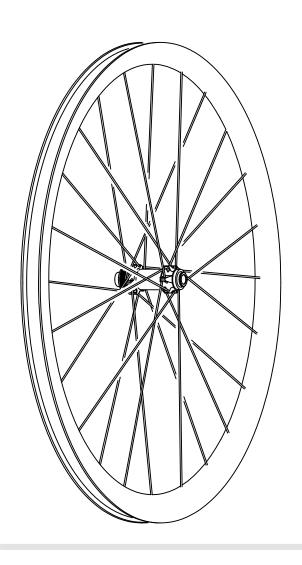


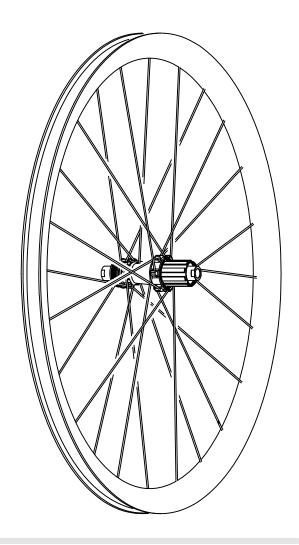


VENTOUS disc KONAX PRO disc KONAX TRI disc

PRIME Carbon Clincher

DISC BRAKE ROAD RACING WHEEL SET





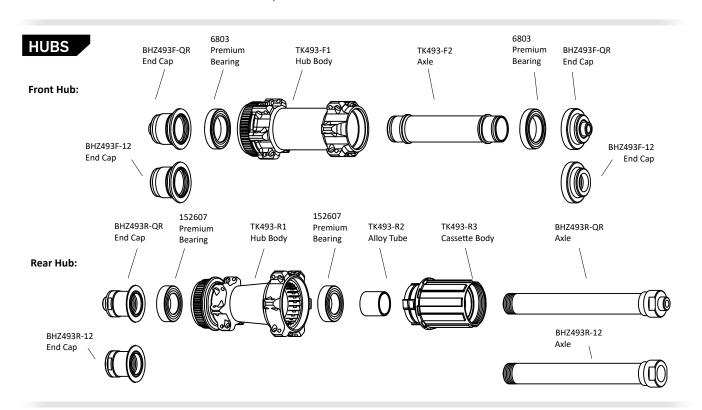
SPECIFICATION

WHEEL	RIM				нив	SPOKE / NIPPLE	CASSETTE BODY	WHEEL MAXIMUM
Model	Profile Depth	Internal Width	External Max Width	Recom'ed Tyre Size	D1 Hubset F-24H	Pillar WING Black Spoke	Shi 10-12S / SRAM or Campy	Inflation Pressure 72psi (all sizes, with or
VENTOUS disc KONAX PRO disc KONAX TRI disc	36mm 52mm 76mm	22.6mm	27.2mm	700x25c to 700x32c	R-24H PREMIUM Bearing	Alloy Internal Nipple	10-11S / SRAM XDR	without tube) Rider Weight 100kg



WARNING

- 1. Over tensioning spokes and exceeding maximum inflation pressure could cause unseen damage. Note that overly inflated tyres don't necessarily have lower rolling resistance, and may have inferior traction!
- 2. Mounting clincher tyres on tubeless-ready rims could take more effort than on regular rims. Take great care not to damage any part of the rim with tyre lever! Applying mild soap water or tyre sealant on rim and tyre bead could make tyre installation easier.
- 3. Make sure your tyre-and-wheel combination meets ISO 4210-6 Safety Requirement regulation there should always be a clearance no less than 4mm between the tyre and the frame, as well as other components such as brake caliper.
- 4. Failure to follow the conditions listed above may result in 3-year warranty being voided. Contact your local dealer or see the TOKEN website for details. –www.tokenproducts.com-



WHEEL BUILDING RIM								BEARI	NG
Spoke Information		Tension (kgf)	Size	Length (mm)			ERD (mm)	Front	Rear
				VENTOUS disc	KONAX PRO disc	KONAX TRI disc			
Front	Drive Side (RH)	80~100	14G	290	274	250	VENTOUS disc 567 KONAX PRO disc	6803 * 2	152607 * 4
	Non-Drive Side (LH)	100~120	14G	288	272	248			
	Drive Side (RH)	110~130	14G	288	272	248	535 KONAX TRI disc		
	Non-Drive Side (LH)	70~90	14G	290	274	250	487		

RECOMMENDED TUBELESS ROAD TYRES *1

(*1: With approved fitting, safety and performance.)

Brand / Model	Tire Sizes			
brand / Wioder	700x25C	700x28C		
CADEX RACE Tubeless	1	/		
Continental GP5000 S TR	1	1		
MAXXIS HIGH ROAD TR	1	1		
MICHELIN POWER CUP TL READY	1			
PANARACER AGILEST TLR		1		
SCHWALBE PRO ONE TLE	1	/		